Design Documentation

EECS 2311 - Software Development Project

Fifth level

Tuesday, March 2, 2021



Design document

- Documents the high-level structure of the software system
- What are the **important** classes?
- What are the **important** methods?
- How do they interact with each other?
- What are **important** objects that get created at runtime?
- How are they connected to each other?



Design document

- Audience: Developers
 - The customer / user never sees the design document
- Goal: An experienced developer that is unfamiliar with the system should be able to read the document and get a clear idea of the system's design (ideally also the rationale for the design).



Diagrams are crucial

- A design document without diagrams is a poor design document
- Need at least:
 - A class diagram depicting the important classes and how they are connected (static view)
 - A sequence diagram depicting important objects and how they interact at runtime (dynamic view)

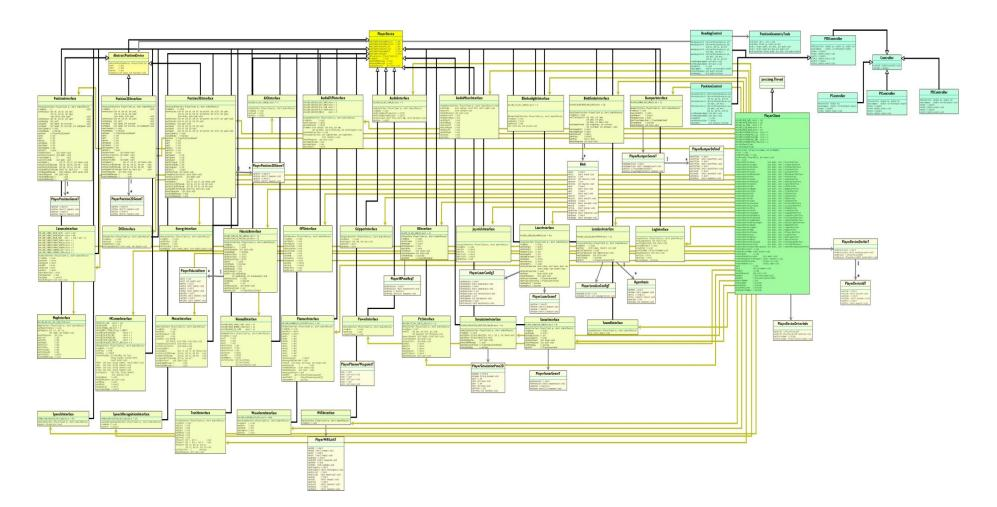


Class diagrams

- Select the important classes / methods of your system and present the relationships between them in a UML class diagram
- Draw multiple diagrams rather than a single huge one
- **DO NOT** show every class in the system and / or every method in each class
- Automatic tools do a poor job of creating class diagrams. Draw your own diagrams!

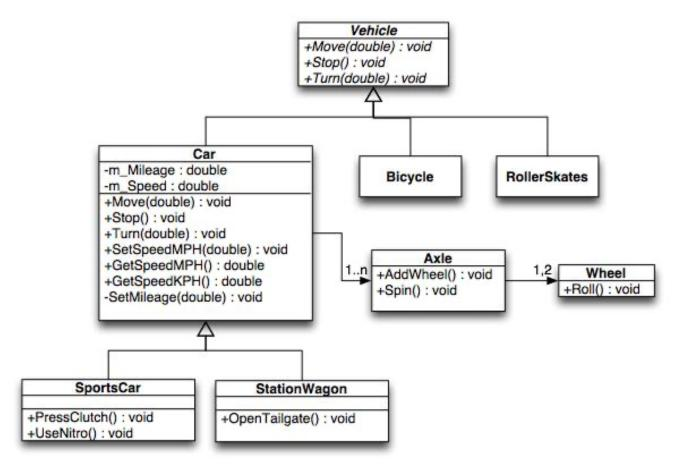


Example of poor class diagram





Example of useful class diagram



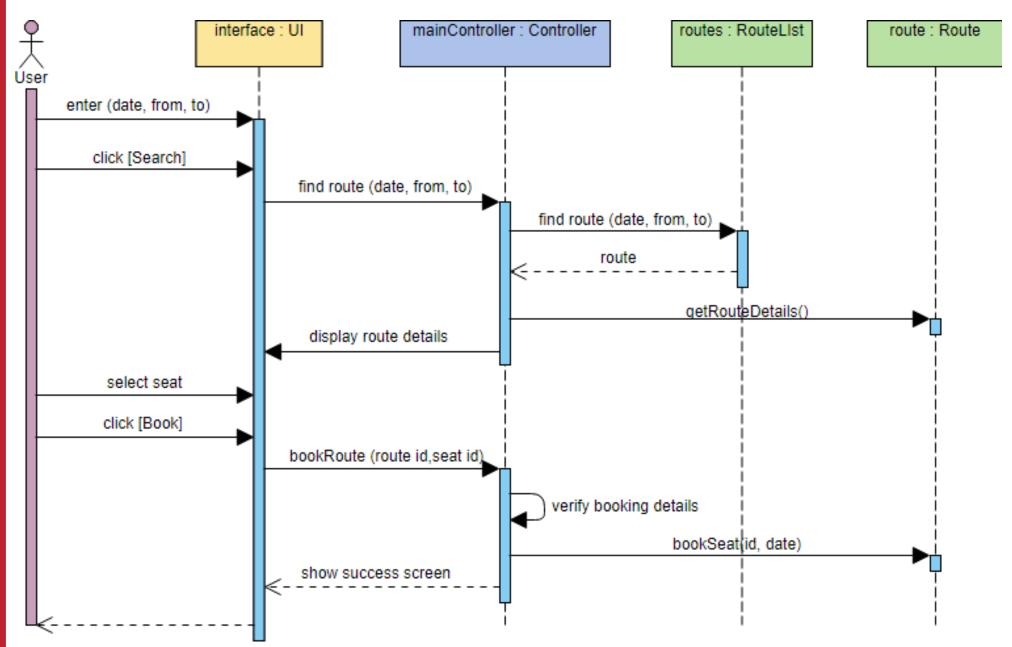


Sequence diagrams

- Depict how objects interact at runtime
- Time passes from top to bottom
- Need to draw sequence diagrams for all **important** runtime scenarios of your system
- Again, show relevant / useful information, omit unnecessary details
- See tutorial links on course website



Sample sequence diagram



https://online.visual-paradigm.com/tutorials/sequence-diagram-tutorial/

Learn a diagram tool

- As a software engineer, you will often need to create design diagrams
- Find a drawing tool that works for you and learn it well
- See link to list of tools on course website
- diagrams.net is a free web-based tool that supports UML diagrams

